
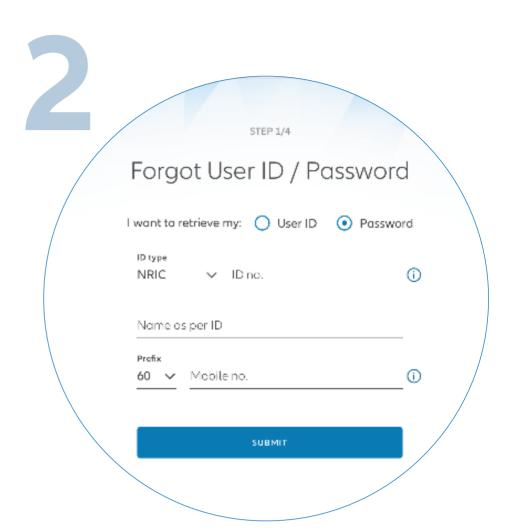


## MyAllianz User Guide

Steps to retrieve User ID / reset Password on MyAllianz



On the MyAllianz login page <u>allianz.com.my/customer</u>, click 'FORGOT USER ID/PASSWORD'.




Select to retrieve User ID or Password.

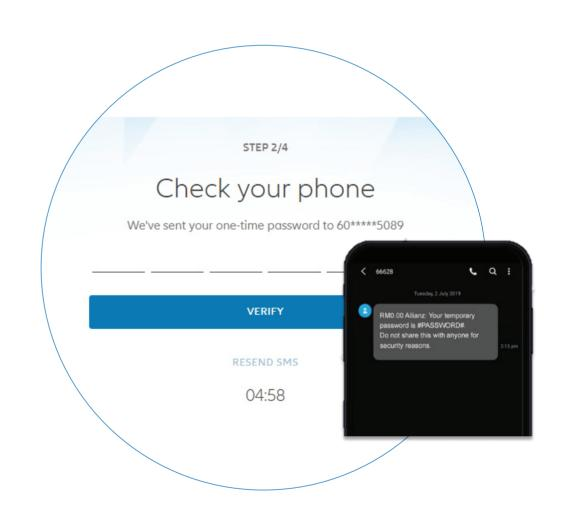
Enter your Full Name, Mobile No.

and Identification No.

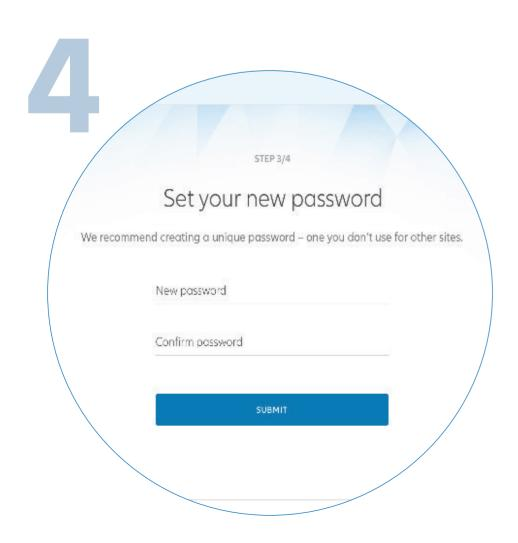
(new IC/old IC/passport),
then click 'SUBMIT'.



For User ID retrieval, an SMS will be sent to your registered mobile number with your User ID. Click 'GO TO LOGIN' to proceed.

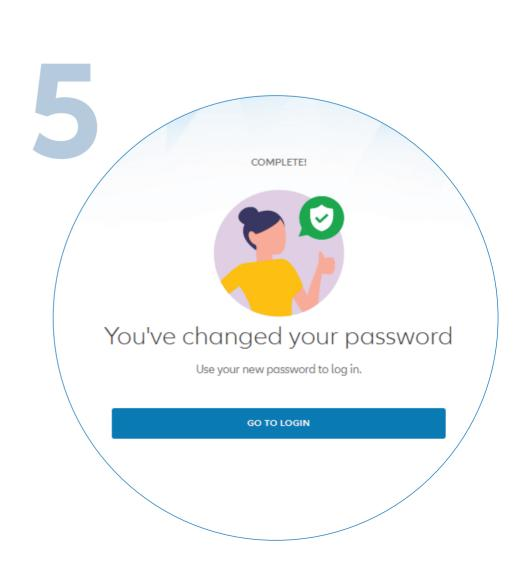


For Password retrieval, an SMS will be sent to your registered mobile number with a temporary password. Key in your temporary password, then click 'VERIFY'.



Set your new password. Password must contain a minimum of 8 characters with at least one uppercase letter, one lowercase letter, one numeric digit and one special character.

Click 'SUBMIT'.



You have successfully changed your password.
Click 'GO TO LOGIN' to proceed.